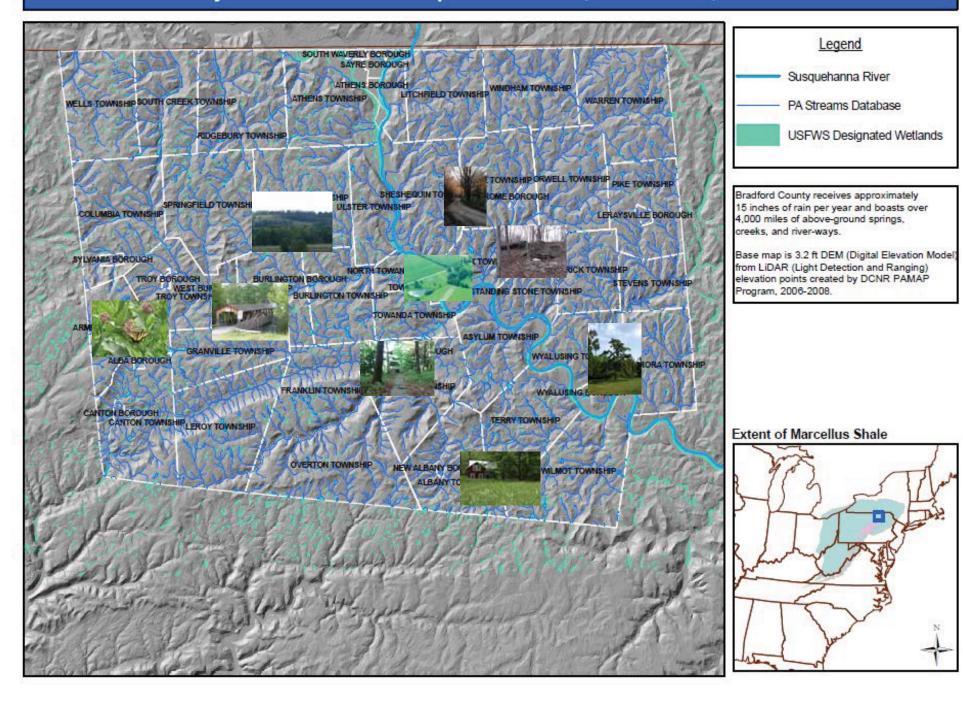


SOUNCE CHATTIMES TERFENCE SUCHHOUTH CHARGEROMS SON THE LOCALS
TOLD ME I WAS
WASTING MY TIME,
TOO.

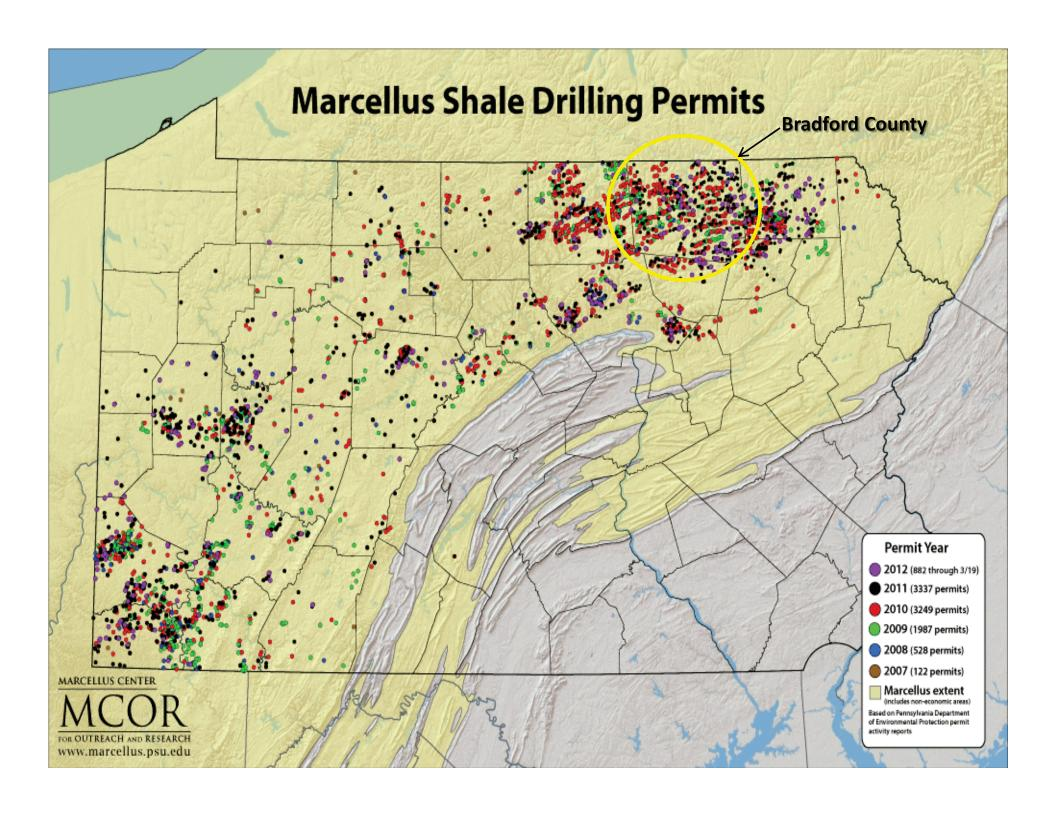


#### Bradford County Water Features: Susquehanna River, PA Streams, USFWS Wetlands



### Landowner Meeting in Pennsylvania







# Bradford County: Agriculture, Lumber, Hard-Rock Mining, Coal






Table 1. Bradford County demographic overview pre-2008. (Sources: US Census Bureau 2009, Bradford County 2004, Bradford County 2009, USDA 2009.)

Total Population, 2009	61,375 people
Total Land Area	740,897 acres
Land in Agriculture, 2007	267,000 acres
Land in Forest, 2007	388,048 acres
Population Density, 2000	55 people/mi <sup>2</sup> (rural)
Population Growth Rate, 2000-2009	-2.6%
Percent Population Identifying as White, 2000	97.5%
Median age, 2005-2009	42.4 years
Median household income, 2005-2009	\$39,242
Families below poverty, 2005-2009	11.2%
Leading employment by sector, 2004	Manufacturing (1 in 10 jobs in the forest products industry)
	Education, health, and social services
Leading revenue by sector, 2004	Agriculture (dairy and veal)













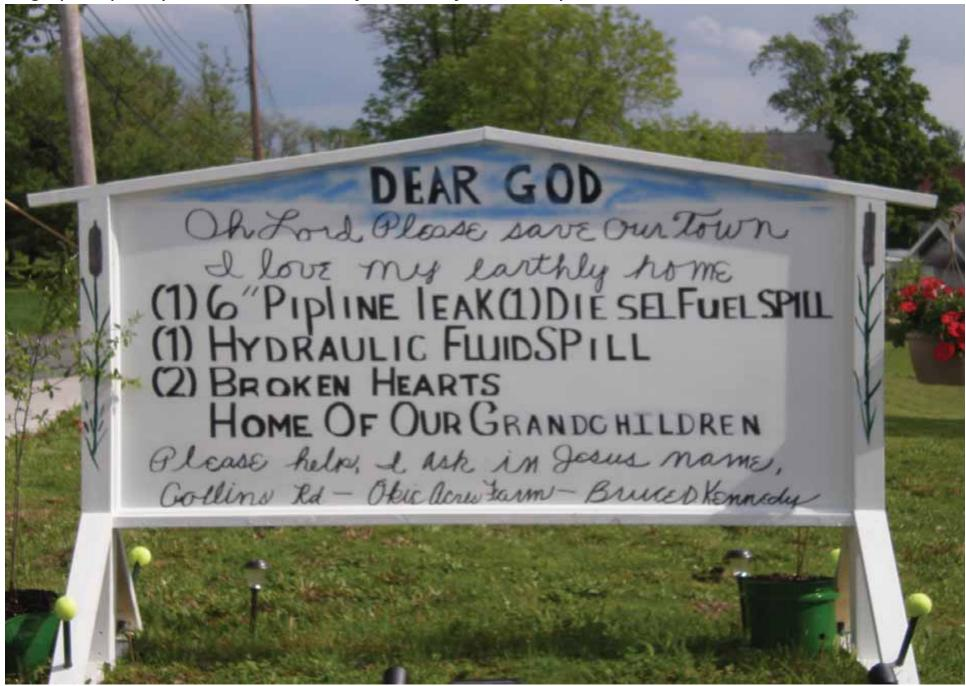
Red "Hometown Heroes" banners were hung in downtown Towanda for two years (2008-2011). The name of the family who paid for the banners was placed on the bottom.

## It's our patriotic duty...




New blue banners paid for by a local gas company replaced the old banners in 2011. The name of the family was replaced by the gas company logo on the bottom of the banners.

Sign put up May 2011 in East Smithfield, Bradford County, PA





## Roads & Traffic: Safety, Air Quality, Noise





Dirt road in Bradford County destroyed by heavy natural gas industry traffic during Spring thaw. (Obtained from PennDOT District 4)

# Water Quality Changes







# Skin Rashes





# Loss of Agricultural and Forest Land in Bradford County, PA


2008 2011













## **Collective Trauma**



"a blow to the basic tissues of social life that damages the bonds attaching people together and impairs the prevailing sense of communality"

"works its way slowly and even insidiously into the awareness of those who suffer from it."

"It does not have the quality of suddenness normally associated with trauma, but it is a form of shock all the same."


Kai Erikson, Everything in its Path: Destruction of Community in the Buffalo Creek Flood (1976)



"In a catastrophic age, trauma itself may provide the very link between cultures: not as a simple understanding of the pasts of others but rather, within the traumas of contemporary history, as our ability to listen through the departures we have all taken from ourselves."

Cathy Caruth writing about the debates within psychiatry, psychoanalysis, and sociology regarding the diagnosis, definition, and representation of trauma in <u>Trauma: Explorations in Memory</u> (1995).


## **Kingsley Farm**



Before well pad.



During well pad construction.



#### Thank You!

Funding and resources for this project were provided by Dickinson College's Community Studies Center and Center for Sustainability Education and a post-doctoral grant from the Mellon Foundation.

Gratitude and thanks to the many people of Bradford County who spent long hours at kitchen tables, in conference rooms, and on the road with me telling me their stories and sharing their lives. And, to Jordan Haferbier, Vinca Krajewski, and Manuel Saralegui for technical assistance and field support. And, finally, the staff in the Bradford County Conservation District and the County Planning Office for their continuing support and encouragement of this research.

### **Contact Information**

Simona L. Perry, PhD

c.a.s.e. Consulting Services

9810 Dairyton Court

Montgomery Village, MD 20886

Phone- 240.599.6655

Email- communitypower.slp@gmail.com